Dear Parents,

We will be spending the next six weeks learning our alphabet letters and the sound each makes. Please spend a few minutes a night playing a fun letter card game to help your student learn the names and sounds. Some of our favorite games include:

- **Memory** Finding capital and lowercase letters (say name and/or sound after turning over each card)
- Hide and Seek adult hides a sticker behind a letter; child seeks by asking letter names or sounds until the object is found
- **Go Fish** Each player holds 5-7 cards. Players take turns asking for a letter card to create a match. If the other player cannot supply the card the player "goes finishing" by picking up a card from the remaining cards. The player to get the most matches in the end wins.
- Flashlight shine a flashlight on a letter and give the name and/or sound
- **Book Find** pick a few letters to find in the books you read as a family

Please keep in mind, it is not necessary to use all 52 cards at a time! You can divide the cards into smaller piles and either play multiple rounds of a game or take a few days to go through the piles.


Other fun ideas using household items include:


- Labeling **matchbox cars** with lowercase letters and making a parking lot with capital letters child names car and parks in the correct spot
- Labeling **chunky Lego blocks** with capital and lowercase letters child identifies name and sound on matching blocks
- Write letters randomly scattered on **paper** and have student cross out the letter you say or the letter that goes with the sound you make.

## Remember, children learn best through play and multiple interactions, so keep it fun and short, and repeat daily ③


We are so excited to partner with you to help your child be successful this year!!


~ The Kindergarten Team

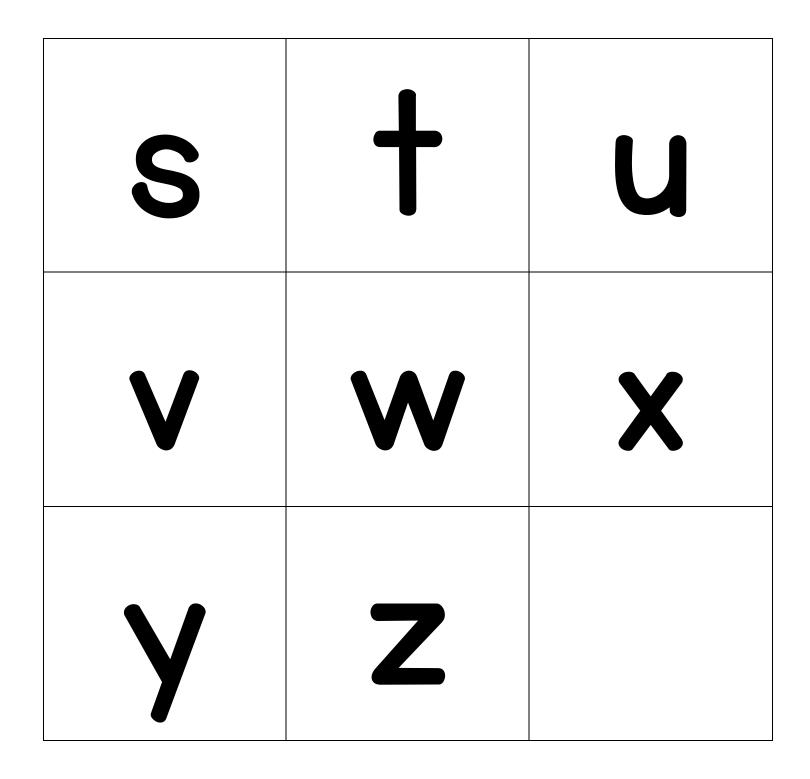




Y	







Anastasia Brooks Monday, June 29, 2020 at 3:28:25 PM Eastern Daylight Time 2c:f0:ee:1f:54:fe